

## Before returning this product to the store of purchase

## Contact Dee Zee if you experience the following problems:

- Missing Parts
- Installation Problems/Questions
- Warranty Questions

1.800.779.2102

Hours of operation: 8am - 5pm CST, Mon-Friday

Review complete warranty policy and register your product at:

www.deezee.com



## Dee Zee Running Board Installation Instructions

Congratulations on your purchase of a quality Dee Zee product. Dee Zee is recognized as having the highest quality running boards and accessories on the market today. We have earned this reputation by offering our customers a product they can be proud to place on their vehicles. Dee Zee meets all the criteria of manufacturing a custom-fit product which guarantees it to be the easiest product to install.

Note: Please take time to read all of the instructions before beginning this installation.

Also note: Your vehicle may have features that will interfere with the installation of this product. If this situation happens, please call our help line (1-800-779-2102) and we will assist you.

Cleaning instructions: To maintain the bright finish of your Dee Zee running board clean with a mild detergent and use a high grade automotive type wax. DO NOT USE ABRASIVE CLEANERS ON THIS PRODUCT!

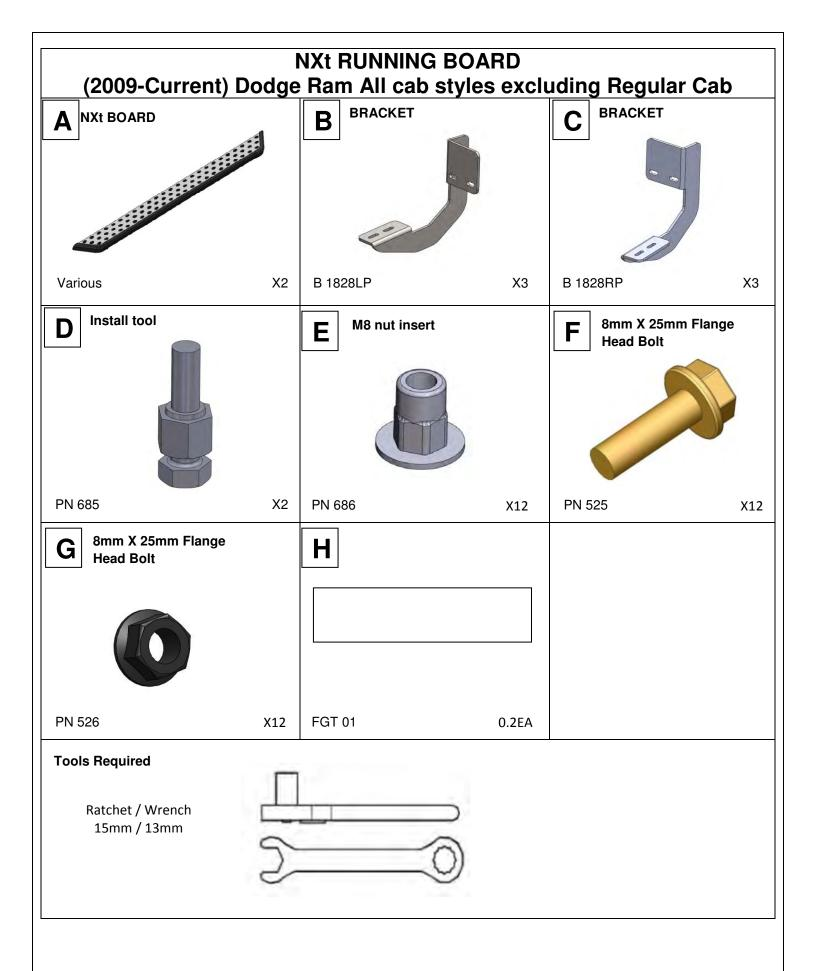
If you should happen to have any questions with this product or you have an installation question, please feel free to call us at:

1-800-779-8222

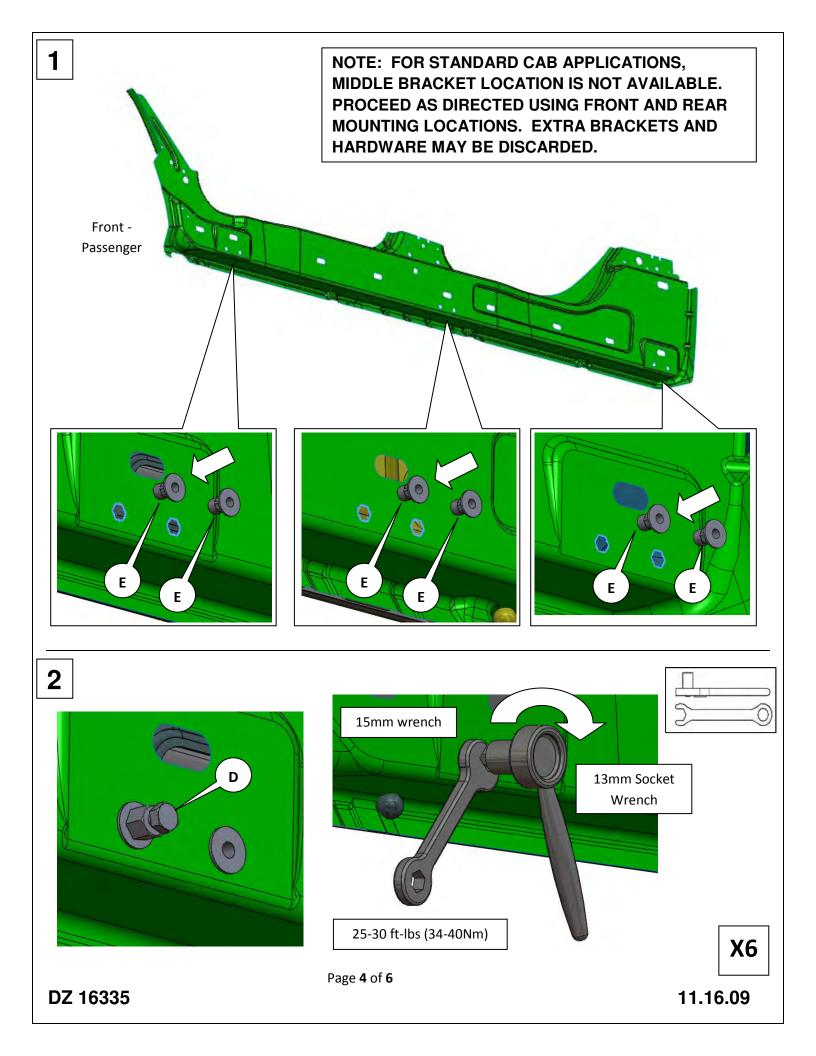
If you would like to find out more information on Dee Zee's products, please feel free to visit our website at:

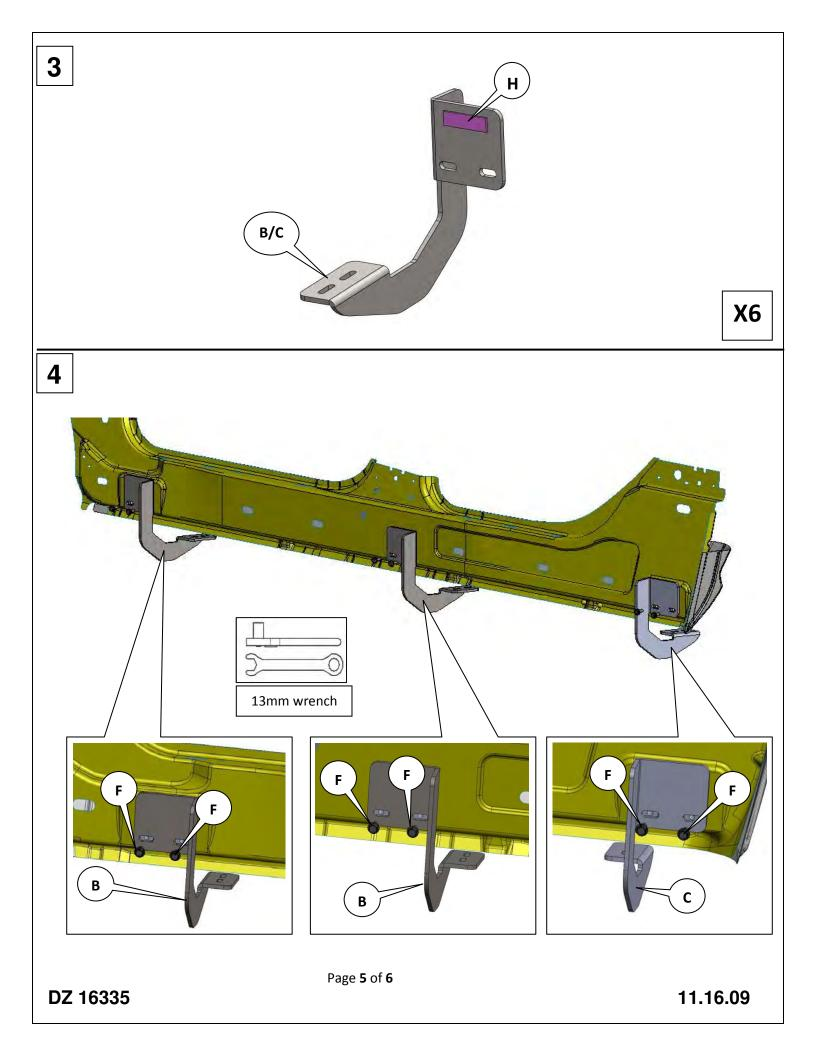
WWW.DEEZEE.COM

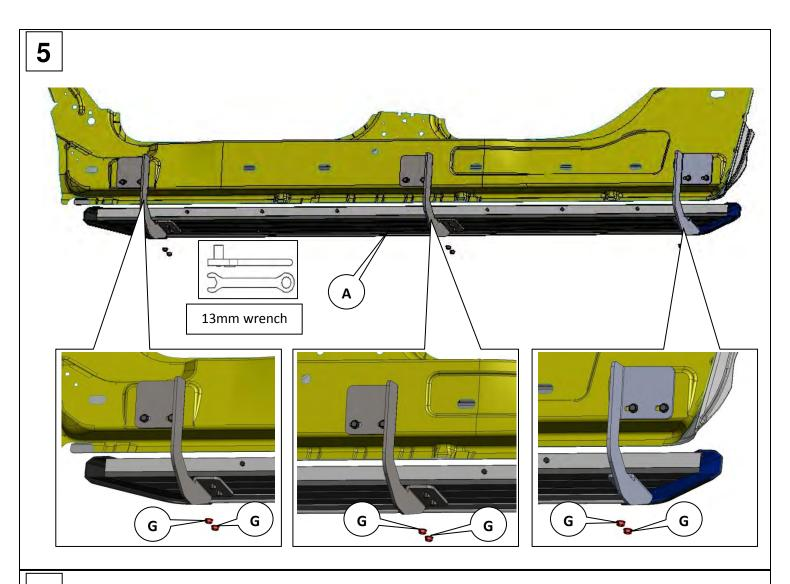
DZ 16335 11.16.09



DZ 16335 11.16.09







6 REPEAT STEPS 1-5 FOR DRIVER SIDE.

**DZ** 16335