INSTALLATION SHEET

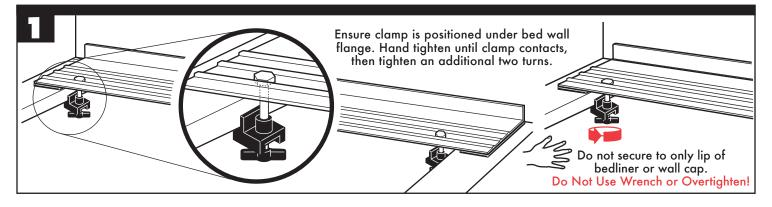
TOOL BOX TONNO

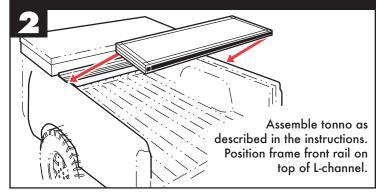


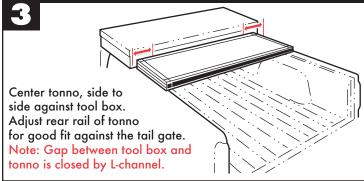
SOLID FOLD



NOTE: These instructions are for adding a tonno to an existing truck tool box. They are supplemental to steps in the regular installation instructions included with your tonno.







Register your warranty at:

